Knowledge, attitude, and practice regarding risk of HIV infection through accidental needle stick injuries among dental students of Raichur, India

Abstract

Background: Injuries from occupational accidents are associated with agents of biological risk, as they are the gateway to serious and potentially lethal infectious diseases that can be spread by contact between people. Several studies have demonstrated that dental students are among the most vulnerable to blood borne exposure. **Materials and Methods:** To assess the knowledge, attitude and practice regarding risk of HIV transmission through accidental needle stick injury amongst dental students and providing supportive and proper guidelines regarding needle stick injuries and HIV infection. **Study Design:** This was a cross sectional study done at a dental college attached to a tertiary care hospital which included third, fourth year students and interns. The results obtained were subjected to statistical analysis using Chi square test. **Results:** Of the 120 students 13(11%) were not even aware that virus could be transmitted through infected needle. A significant proportion of the third year students i.e. 27 (67.5%) were not aware of correct method of disposal of disposable needles and syringes as against interns 17(42.5%). Around 31(26%) said that they would promote active bleeding at the site of injury and 37(30%) said they would take post exposure prophylaxis. **Conclusion:** Dental professionals are at a risk of occupational acquisition of HIV primarily due to accidental exposure to infected blood and body fluids. There is a need of correcting the existing misconceptions through education programmes early in the course and providing supportive and proper guidelines regarding needle stick injuries and HIV infection.

Key words:

HIV transmission, needle stick injury, cross-sectional study

Introduction

One of the most serious threats dental students face during their clinical training is the possibility of exposure to bloodborne pathogens, with the attendant risk of HIV. Needle stick injuries are wounds caused by needles that accidentally puncture the skin. Needle stick injuries are a hazard for people who work with hypodermic syringes and other needle equipment. These injuries can occur at any time when people use, disassemble, or dispose needles.^[1] When not disposed properly, needles can become concealed in linen or garbage and injure other workers who encounter

them unexpectedly. Acquired immunodeficiency syndrome (AIDS) is making new demands on the health service and the competence of health workers. Dental students are exposed to various oral infections or lesions which may be due to manifestations of AIDS. Dental students share this responsibility especially in the overcrowded hospitals where they have to perform tooth extractions commonly and dispose/destroy the used needle or syringe. [2]

The risk of accidental needle stick injuries is more during invasive procedure such as giving injection (nerve blocks) and recapping the needle after use. There is confusion regarding

Access this article online

Website:

http://www.cysonline.org

DOI:

10.4103/2229-5186.93024

Quick Response Code



Yadavalli Guruprasad, Dinesh Singh Chauhan

Departments of Oral and Maxillofacial Surgery, AME'S Dental College Hospital and Research Centre, Raichur, Karnataka, India

Address for correspondence:

Dr. Yadavalli Guruprasad, Department of Oral and Maxillofacial Surgery, AME'S Dental College Hospital and Research Centre, Raichur - 584 103, Karnataka, India. E-mail: guru_omfs@yahoo.com correct responses to such accidents both at the administrative level where policy decisions for institutions are to be made as well as among the dental staff and students themselves who are not aware of the preventive aspects and of the immediate prophylactic steps to be taken in case of such accident. [2,3] There should be a well-formulated coordinated approach for the provision of information support, and referral from healthcare workers who sustain occupationally related management of occupational exposures varies between institutions and often reflects the level of staff education and previous experience in areas of infection control and transmission of bloodborne diseases. Despite published guidelines and training programs, needle stick injuries remain an ongoing problem.

Thus, the aim of this study was to assess the knowledge, attitude, and practice regarding the risk of HIV infection among dental students after an accidental needle stick injury and to make relevant suggestions.

Materials and Methods

There were 120 students attending the dental clinics at our institution. Of these, 40, 40, and 40 were in third year, fourth year, and interns, respectively. These students were selected as they are exposed to blood and bloodborne pathogens during their clinical training programs. A crosssectional study was done among the third-year students, fourth-year students, and interns at AME Dental College Hospital and Research Centre, Raichur, during the academic year 2010-2011 from January 6, 2011, to April 17, 2011. A semi-open, self-administered questionnaire with questions pertaining to knowledge, attitude, and practice of risk of HIV transmission after needle stick injury was used, and the results were subjected to statistical analysis using Chi-square test using SPSS 17.0 version software. To compare the knowledge, attitude, and practice among students, *P*<0.05 was set as statistical significance.

Results

The questionnaires were distributed to all 120 students, and the rate of response was 100%. The mean age of students was 19.6 ± 2 years. Of the 120 students, 13 (11%) were not even aware that virus could be transmitted through infected needles and among them 22.5% were third-year students. In this study, 107 (89%) students were aware of possibility of transmission of HIV through infected needles [Figure 1].

In all, 26 (22%) said they would recap the used needles, 53 (44%) said they would destroy the needle using needle destroyer, 18 (15%) said they would destroy in puncture-resistant container with disinfectant, 15 (12.5%) said they would through the needle directly into the dustbin, and 8 (7%) said they would bend the needle and through into dustbin [Figure 2].

When enquired as to what they would do after an accidental needle stick injury, 37 (30%) said they would take postexposure prophylaxis, 31 (26%) said they would wash the site of injury with surgical spirit or sterilium; 31 (26%) said they would promote active bleeding at the site of injury, 14 (12%) said they would wash the site of injury thoroughly with soap and running water, and 7 (6%) said they would check HIV status of the patient [Figure 3].

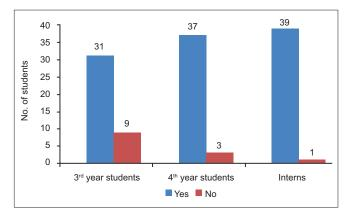


Figure 1: Knowledge regarding transmission through infected needle

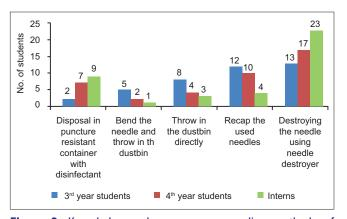


Figure 2: Knowledge and awareness regarding methods of disposal of disposable needles and syringes

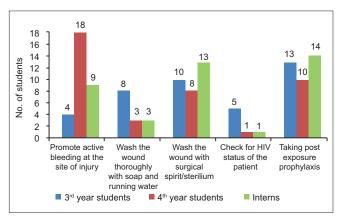


Figure 3: Precautions taken after accidental needle stick injury

Discussion

Needle stick injuries transmit infectious diseases, especially bloodborne viruses. In recent years, concern about AIDS, hepatitis B, and hepatitis C has prompted research to find out why these injuries occur and to develop measures to prevent them. [1,2]

Occupational exposure rates have been expressed in terms of examinations for all dental care, persons per year, procedures, and other variations. This may hamper comparisons between results but allow the evaluation of tendencies. Different studies may include undergraduates, postgraduates, and/or the entire team of professionals in the dental field. The rates found in this study of 9/10,000 reports of percutaneous exposure in relation to the number of procedures performed (—83 reports for 93,892 procedures) and 12.8/10,000 consultations (-83 reports in 64,414 examinations for all dental care) are similar to findings in a prospective observational study carried out by Cleveland et al. Divergences with other results can be attributed to the methodology used as well as other factors. Lower rates were observed in studies based only on the reported accidents, which did not represent the totality of occupational exposure, such as the findings by Ramos-Gomez et al. (3.53/10,000 consultations)[1] and Callan et al. (5.24/10,000 consultations).[2] The influence of underreporting has also been demonstrated in studies by Younai et al. and Kotelchuck et al., carried out at the same dental school in New york. [2] Despite published guidelines and training programs, needle stick injuries remain an ongoing problem. AIDS imposes on the dental students as lot of stress is associated with a sense of professional and personal inadequacy and fear of becoming infected.[3]

Studies have reported that HIV infection can be acquired through occupational injury during intervention on HIV-infected patient. The HIV sequences of the doctor and patient were encoded, analyzed, and compared and found to be closely related^[3]. Based on data from over 5100 exposures from 26 studies worldwide, the Centre for Disease Control and Prevention estimate that the overall risk of infection from accidental exposure is 0.3% if exposure is parental and 0.1% if via mucous membrane. In another study among healthcare workers from over 300 healthcare institutions, the risk of seroconversion following parenteral exposure consistently remained less than 1%.^[3]

There are many misconceptions about the risk of transmission through infected needles that need to be corrected. The risk of HIV transmission through accidental needle stick injury does exist although the risk is low. [4] Universal biosafety precautions if strictly adhered to while working in a healthcare setting reduces the risks further. As per WHO recommendations, needles should not be recapped, bent, broken, removed from disposable syringes,

or otherwise manipulated by hand as these procedures increase the risk of needle stick injuries. ^[5,6] These practices should be stopped by introducing educational programs for enhancing the knowledge and skills of the dental students early in the course. As the students lack the necessary skills and training, they may be at more risks of accidental injuries. Hence, making them aware of the protective steps and relevant institutional policies regarding such episodes is a necessity.

In comparing reports of occupational exposure and reporting rates among dental students at a U.S. dental school, Peres *et al.* stated the evident combination of some not-yet-fully understood factors intercede between clinical events, identification, and management in the postexposure protocol established by the school. According to these authors, the psychological constructs that involve the "fear of occupational exposure" and the personal interpretation of the significance of occupational exposure are probably among the factors that influence the belief in reporting.^[7]

While the level of occupational risk is low, the consequences of infection with HIV are dire and should not be underrated. Infected healthcare workers have received little support from the profession and the media. There is no effective vaccine available as yet. Although chemoprophylaxis for healthcare workers after accidental HIV exposure is now recommended by international AIDS society, they are not within the reach of many institution. Hence, there is a need to improve the knowledge of dental students regarding the risks, the universal biosafety precautions, and appropriate responses to accidental injuries early in their course. Including the relevant information in their curriculum could be an important intervention.

There was substantial improvement in compliance with universal precautions in an emergency department following institution of a policy. Healthcare workers who receive injuries need to have confidence that by immediately reporting the injury they will receive appropriate advice and treatment as well as support and encouragement. [9] Thus, it is of utmost importance that each institution should have a clear-cut and uniform policy regarding prevention of such accidents and the correct steps to be taken after such an episode in the form of referral services such as counseling and use of chemoprophylactic drugs. [10] All healthcare workers should be made aware of these policy and necessary supportive services must be provided for its implementation.

Acknowledgment

We thank Dr. Hasan Yakub and all the students of AME Dental College Hospital and Research Centre for their participation in the study.

References

- Ramos-Gomez F, Ellison J, Greenspan D, Bird W, Lowe S, Gerberding JL. Accidental exposures to blood and body fluids among health care workers in dental teaching clinics: A prospective study. J Am Dent Assoc 1997;128:1253-61.
- Callan RS, Caughman F, Budd ML. Injury reports in a dental school: A twoyear overview. J Dent Educ 2006;70:1089-97.
- Kotelchuck D, Murphy D, Younai F. Impact of underreporting on the management of occupational bloodborne exposures in a dental teaching environment. J Dent Educ 2004;68:614-22.
- Rowe PM. New Guidelines set for occupational HIV Expsure. Lancet 1996;348:48.
- Marcus R. Health care workers exposed to patients infected with HIV. Int Conf AIDS 1989;5:63.
- WHO AIDS series 3 guidelines for nursing management of people infected with HIV. Geneva: WHO; 1988.
- 7. Garcia LP. Blank VL. Prevalence of occupational exposures to potentially

- infectious materials among dentists and dental assistants. Cad Saúde Pública 2006;22:97-108.
- 8. Erridge P. The right of HIV infected health care workers. BMJ 1996;347:1042.
- Kelen GD, Green GB, Hexter DA, Fortenberry DC, Taylor E, Fleetwood DH, et al. Substantial improvements in compliance with universal precaution in an emergency department following institution of a policy. Arch Intern Med 1991:151:2051-6.
- Kermode M, Jolley D, Langkham B, Thomas M, Crofts N. Occupational exposure to blood and risk of blood borne virus infection among health care workers in rural north Indian settings. Am J Infect Control 2005;33:34-41.

How to cite this article: Guruprasad Y, Chauhan DS. Knowledge, attitude, and practice regarding risk of HIV infection through accidental needle stick injuries among dental students of Raichur, India. Chron Young Sci 2011;2:197-200.

Source of Support: Nil, Conflict of Interest: None declared

Author Help: Reference checking facility

The manuscript system (www.journalonweb.com) allows the authors to check and verify the accuracy and style of references. The tool checks the references with PubMed as per a predefined style. Authors are encouraged to use this facility, before submitting articles to the journal.

- The style as well as bibliographic elements should be 100% accurate, to help get the references verified from the system. Even a single spelling error or addition of issue number/month of publication will lead to an error when verifying the reference.
- Example of a correct style
 Sheahan P, O'leary G, Lee G, Fitzgibbon J. Cystic cervical metastases: Incidence and diagnosis using fine needle aspiration biopsy.
- Only the references from journals indexed in PubMed will be checked.
- Enter each reference in new line, without a serial number.
- Add up to a maximum of 15 references at a time.

Otolaryngol Head Neck Surg 2002;127:294-8.

- If the reference is correct for its bibliographic elements and punctuations, it will be shown as CORRECT and a link to the correct article in PubMed will be given.
- If any of the bibliographic elements are missing, incorrect or extra (such as issue number), it will be shown as INCORRECT and link to
 possible articles in PubMed will be given.